

ASSEMBLY AND INSTRUCTION MANUAL MODEL OD1047 AKITO

© 2014 KURT BEIER & KATI QUINGER





Galvanised castors (extra charge)



Armrest and back completely foldable



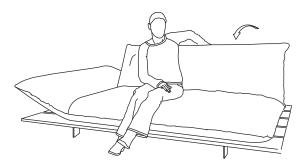
With practical shelf due to lateral seat adjustment



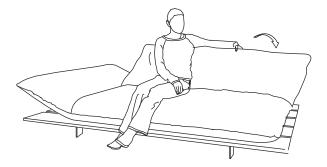
Use of back- and armrest function

Adjustment of back slant:

1. To adjust the desired position grip the back from the outside and pull it carefully into your direction.

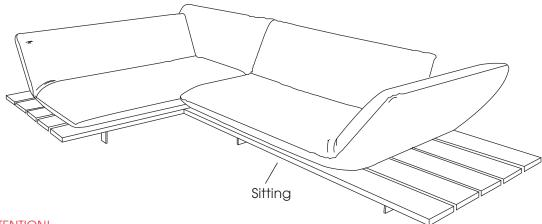


- 2. To obtain zero position pull the back carefully beyond the top position into your direction and fold down into zero position.
- 3. From zero position you can easily snap the back into desired position.



To adjust armrest, proceed the same way.

Akito does not need connectors to build a corner group.



ATTENTION!

DON'T SIT DOWN ON BACK OR ARMREST EXCEPT THEY ARE AT LOWEST POSITION.