

PRODUCT INFORMATION MODEL 0319 TAO

© 2019 KURT BEIER & KATI QUINGER







Optionally Turnable up to 360°



Practical stool or armrest cushion



Optionally functional bracket with practical back cushion





TAO: PURISTIC LIVING AND LOUNGING ENSEMBLE, INDIVIDUALLY CONFIGURABLE. UPHOLSTERY WITH SWIVEL AND SLIDING FUNCTION ON A HIGH-QUALITY SOLID WOODEN PLATEAU. UNIQUE DESIGN WITH ADJUSTABLE AND MOVABLE FUNCTIONAL CUSHIONS THAT CAN BE PLACED VARIABLY ON THE SEAT CUSHION. SELECTABLE COVERS (FABRIC AND LEATHER) AND SEAM TYPES.



Feet: Angel steel, matt black fine structure powder-coated

Height: 10 cm / Floor distance: approx.10 cm

Corpus (elements): Processing options of main seam / decorative seam										
	Plain seam	Lap seam	Raw edged	Moccasin seam extra charge	Twin seam extra charge	KR* (zipper piping) extra charge	Overcast seam extra charge	Piping 1 cm	Two needle seam	Square seam extra charge
	47			(XXXX	× × × ×					
Fabric		х				х	х	х		
Leather ¹		х	x			х				
Fur / Fake fur										

Back: Processing options of main seam / decorative seam

	Plain seam	Lap seam	Raw edged	Moccasin seam extra charge	Twin seam extra charge	KR* (zipper piping)	Overcast seam extra charge	Piping 1 cm	Two needle seam	Square seam extra charge
Fabric	х						х			
Leather ¹	х		х							
Fur / Fake fur	х									

It is possible to order main seam or decorative seam either tone in tone like the colours of cover or in the contrasting colours white, nature, grey, rust and black. On request spezial colours possible

Leather¹: Attention! With model 0319 only the following leather can be used: 2180 Navajo / 2055 Toro / 2070 Sierra / 2100 Oasis 2210 Jungle / 2120 Desperado / 2323 Cashmere / 2399 Rhino / 2444 China White / 2600 Alpaca / 2510 Crazy Nubuk 2625 Crazy Neck (!*)

Thick leather 2625 CRAZY NECK

!*Thick leather 2625 Crazy Neck: Processing is only possible for seating elements. The leather cannot be used for functional back cushions Moba. Only raw edged workmanship possible!

It is possible to order main seam or decorative seam either tone in tone like the colours of cover or in the contrasting colours white, nature, grey, rust and black. On request spezial colours possible.

Wood, standard surfaces:												
	Natural spruce brushed	Spruce brushed, grey stained (Vintage-Style)	Spruce brushed, white stained (Vintage-Style)	Common ash natural	Ash black stained	Ash black brown	Wild oak	Beam oak	Old oak	Steamed oak	Smoked oak	American walnut
	(light puttied)			(brown puttied)			(dark puttied)	(not puttied)	(not puttied)	(dark puttied)	(dark puttied)	(dark puttied)
Price group	PG1	PG1	PG1	PG2	PG2	PG2	PG3	PG4	PG4	PG4	PG5	PG6
									•			
Untreated	Ø	0	Ø	*	Ø	Ø	*	*	√	√	√	*
Oiled	Ø	Ø	Ø	*	Ø	Ø	√	Ø	*	*	*	✓
Lacquered	✓	/	/	✓	/	/	*	/	*	*	*	*

Untreated wood gets its unique character due to the naturalnes. Colour or structure variations from the samples shown are standard and have to be accepted. The wood will get a desired patina overtime with daily use, which emphasizes the character of the wood. For further care please notice the general wood information. Puttied areas may have a different colour appearance depending on the surface. For example, dark putty can look lighter on untreated wood.

^{*}Zipper piping: optionally in the colours black, red, nature or light grey.

^{* =} Available on request against processing surcharge

 $[\]checkmark$ = Bullfrog recommendation and standard surface

⁼ These variants are not available





Angle steel feet, matt black fine structure powder-coated

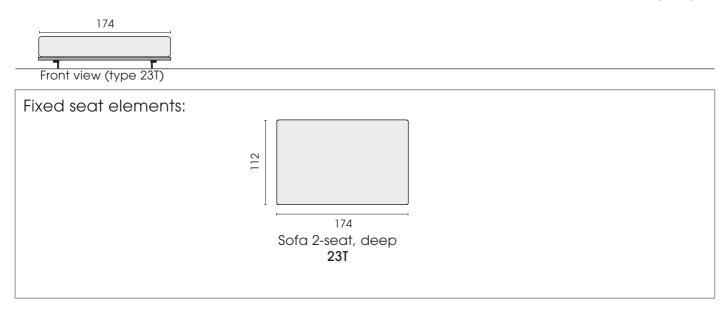


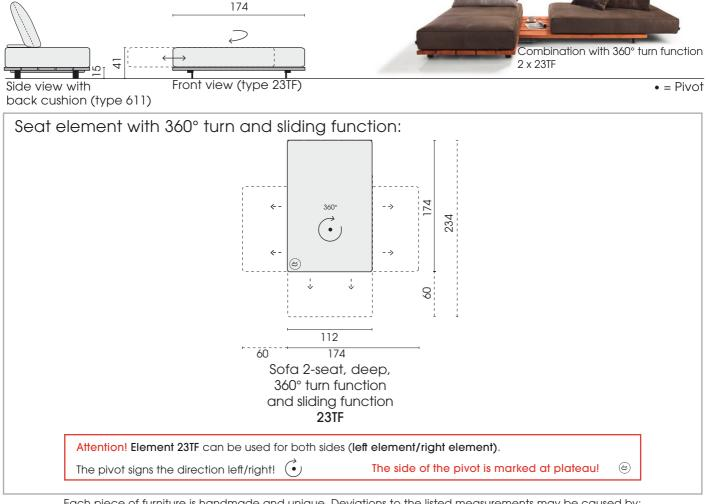
112

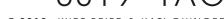
234

© 2019 KURT BEIER & KATI QUINGER

12.07.2024



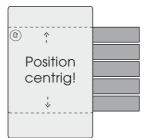








Attention! If a functional element 23TF stands separately or isn't connected with another element, it can tip-over if it is not in a centre position as shown beside. Therefore always shift the upholstery back to the centre position!



To avoid tip-over with a single element, push upholstery centric

Optionally back-/armrest bracket at type 23TF:



Functional bracket

Attention! Cushion for functional bracket: back-/floor cushion

Max. height of back with bracket: with cushion: approx. 93 cm/ bracket: approx. 66 cm

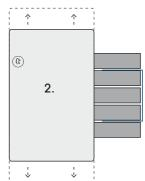
Use of functional bracket:

Attention! Bracket extends laterally by approx. 1,5 cm.



 Push upholstery to the most left position!

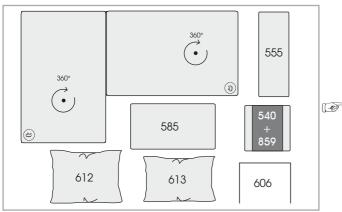
Now it is possible to lift up functional bracket! 2. Rotate upholstery by 90° on the plateau, and push into desired position. Then lift up functional bracket and place cushion 585.







Combinations with 2 x 23TF:




















































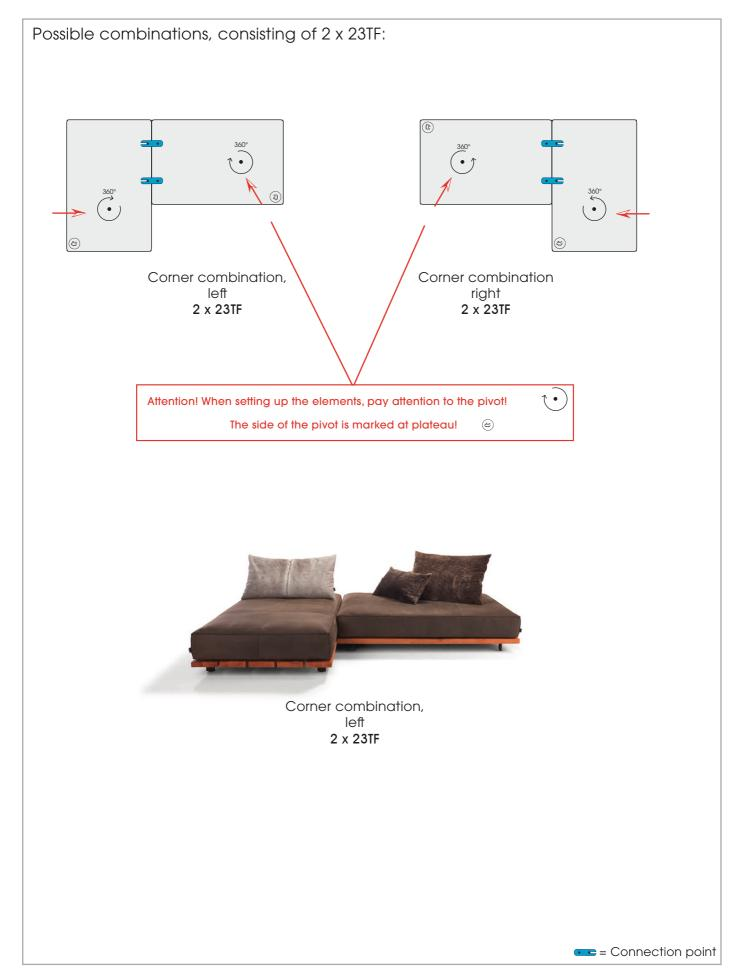






© 2019 KURT BEIER & KATI QUINGER

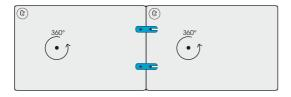




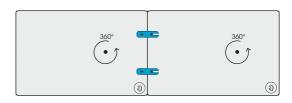




Further combinations, consisting of 2 x 23TF:







Sofa, wide, right 2 x 23TF

Attention! The pivot signs the direction left/right!

The side of the pivot is marked at plateau!





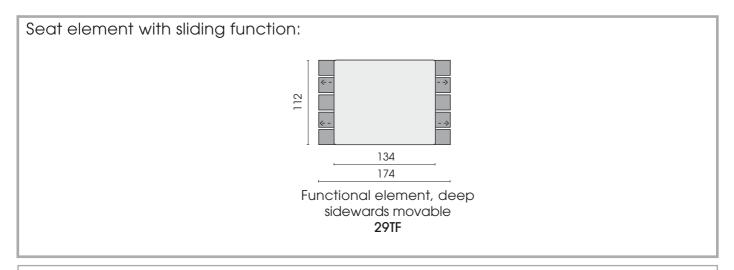






== Connection point





Possible combinations with 3 elements, consisting of 2 x 23TF and 29TF:

